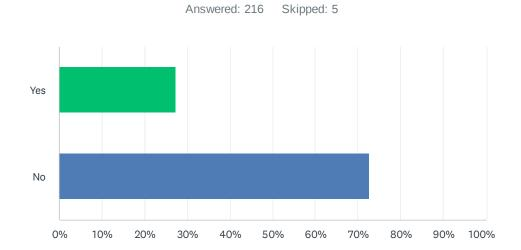
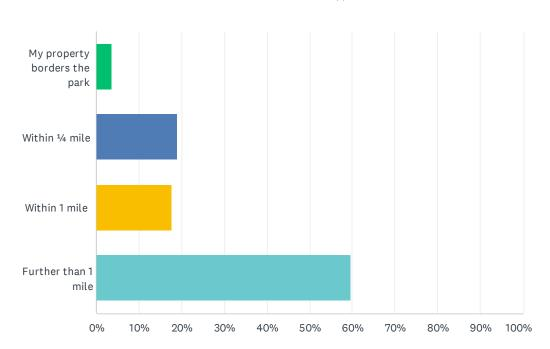
Q1 Have you attended or do you plan to attend a public meeting on the project on June 27th?



ANSWER CHOICES	RESPONSES	
Yes	27.31%	59
No	72.69%	157
TOTAL		216

Q2 How far do you live from the park?

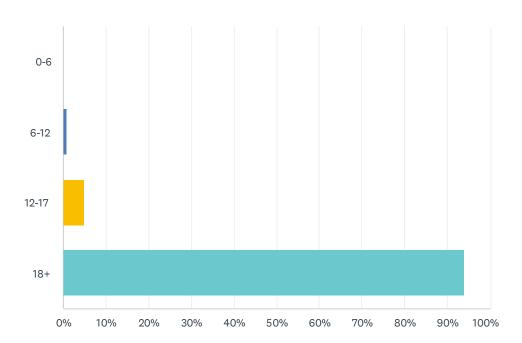




ANSWER CHOICES	RESPONSES	
My property borders the park	3.62%	8
Within 1/4 mile	19.00%	42
Within 1 mile	17.65%	39
Further than 1 mile	59.73%	132
TOTAL		221

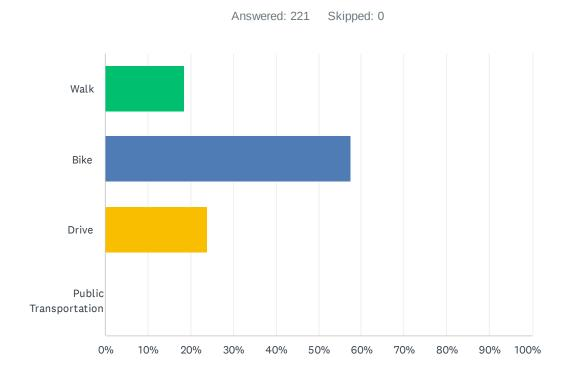
Q3 How old are you?

Answered: 220 Skipped: 1



ANSWER CHOICES	RESPONSES	
0-6	0.00%	0
6-12	0.91%	2
12-17	5.00%	11
18+	94.09%	207
TOTAL		220

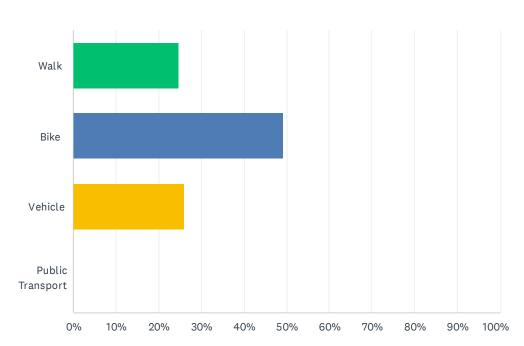
Q4 What is/would be your primary mode of transportation to the park



ANSWER CHOICES	RESPONSES	
Walk	18.55%	41
Bike	57.47%	127
Drive	23.98%	53
Public Transportation	0.00%	0
TOTAL		221

Q5 What is your primary mode of transportation to the park

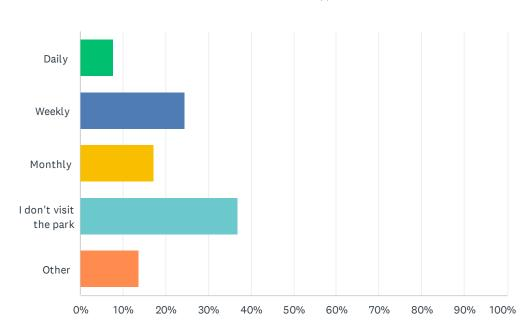




ANSWER CHOICES	RESPONSES	
Walk	24.66%	54
Bike	49.32%	108
Vehicle	26.03%	57
Public Transport	0.00%	0
TOTAL		219

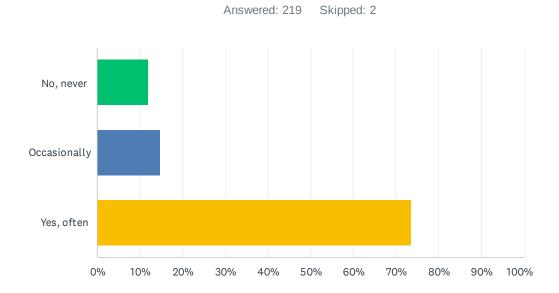
Q6 How often do you visit Country Grove Park?





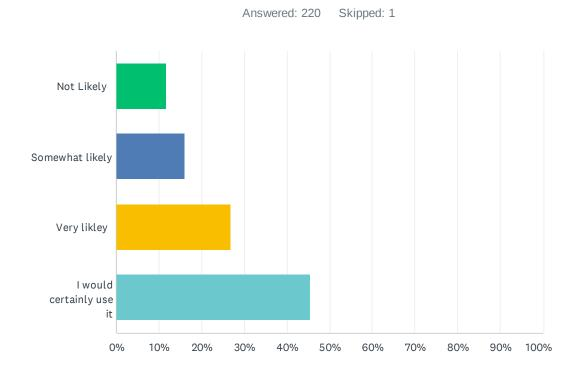
ANSWER CHOICES	RESPONSES	
Daily	7.73%	17
Weekly	24.55%	54
Monthly	17.27%	38
I don't visit the park	36.82%	81
Other	13.64%	30
TOTAL		220

Q7 Have you used other recreational biking trails in the past? For example Singletrack, pump track, mountain biking trails, etc



ANSWER CHOICES	RESPONSES	
No, never	11.87%	26
Occasionally	14.61%	32
Yes, often	73.52%	161
TOTAL		219

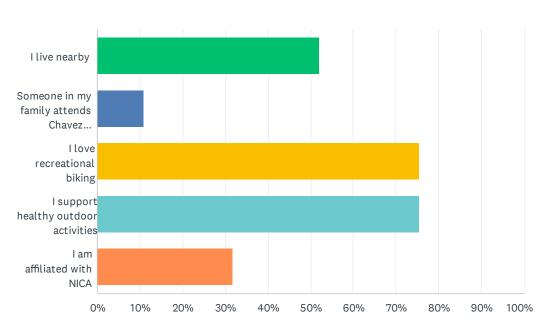
Q8 How likely would you be to use the proposed singletrack/mountain biking trails at Country Grove Park?



ANSWER CHOICES	RESPONSES	
Not Likely	11.82%	26
Somewhat likely	15.91%	35
Very likley	26.82%	59
I would certainly use it	45.45%	100
TOTAL		220

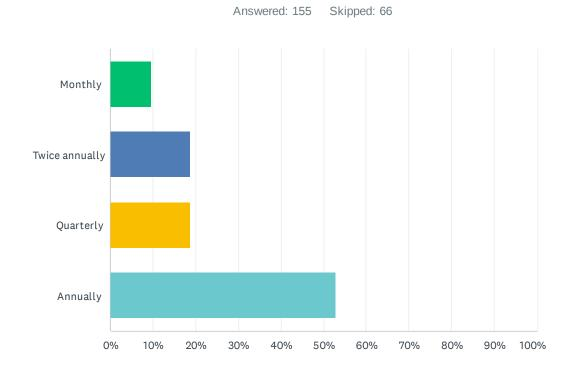
Q9 What is your connection to the project? (check all that apply)





ANSWER CHOICES	RESPONSES	
I live nearby	52.04%	115
Someone in my family attends Chavez Elementary School	10.86%	24
I love recreational biking	75.57%	167
I support healthy outdoor activities	75.57%	167
I am affiliated with NICA	31.67%	70
Total Respondents: 221		

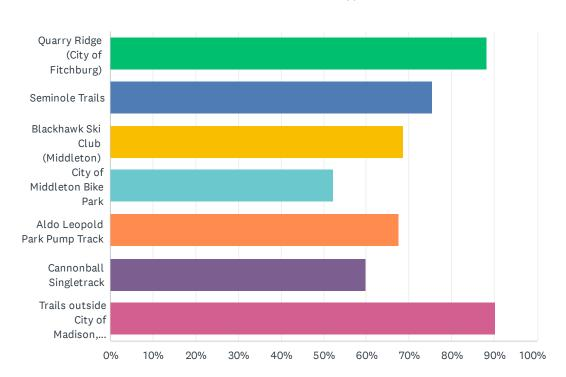
Q10 I would be interested in volunteering for trail maintenance such as mowing, string trimming, raking, shoveling, etc.



ANSWER CHOICES	RESPONSES
Monthly	9.68%
Twice annually	18.71%
Quarterly	18.71%
Annually	52.90% 82
TOTAL	155

Q11 Recreational biking trails I have visited and used in the past include:

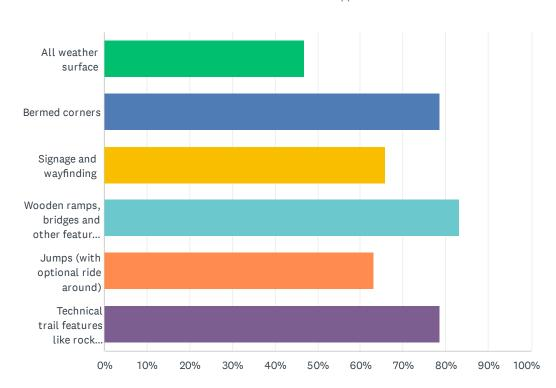




ANSWER CHOICES	RESPONSES	
Quarry Ridge (City of Fitchburg)	88.21%	172
Seminole Trails	75.38%	147
Blackhawk Ski Club (Middleton)	68.72%	134
City of Middleton Bike Park	52.31%	102
Aldo Leopold Park Pump Track	67.69%	132
Cannonball Singletrack	60.00%	117
Trails outside City of Madison, Verona, Fitchburg, and MIddleton	90.26%	176
Total Respondents: 195		

Q12 Features I would like to see on the singletrack trail project





ANSWER CHOICES	RESPONSES	
All weather surface	46.93%	84
Bermed corners	78.77%	141
Signage and wayfinding	65.92%	118
Wooden ramps, bridges and other features (with optional ride around)	83.24%	149
Jumps (with optional ride around)	63.13%	113
Technical trail features like rock gardens (optional ride around)	78.77%	141
Total Respondents: 179		